Exploring the Innovative Promise of Glycoscience

Financial Results for the 1st Quarter of Fiscal Year 2019 (April 1, 2019 – June 30, 2019)



(TSE:4548)

Contents

1Q Financial Results Research and Development P3 P9 • SI-6603 (Lumbar disc herniation) P10 Net Sales P4-6 Income **P7** SI-613 P11-12 (Osteoarthritis / Enthesopathy) Trend in R&D Expenses **P8** SI-449 (Adhesion Barrier) P13 **Basic Policy on P15 Profit Distribution** Appendix **P16**

< Cautionary Notes >

This material contains forward-looking statements regarding future management strategies or performance forecasts. These statements are based on judgments derived from information that is currently available to Seikagaku and are subject to risk and uncertainty. Actual results and developments may differ significantly from these forward-looking statements due to various factors. Information about pharmaceutical products or medical devices (including products currently in development) included in this material is not intended to constitute an advertisement or medical advice.

SEIKAGAKU CORPORATION

Overview for 1Q of FY2019

	1Q FY2019	1Q FY2019 Year-on-Year		(Reference) FY2019 Full Year Forecasts	
(Millions of Yen)	Results	Change	% of Change	FY 2019 Forecasts	Degree of Progress
Net sales	7,649	+422	+5.8%	28,250	27.1 %
Operating Income	964	+433	+81.7%	400	241.0 %
Ordinary Income	1,251	-302	-19.5 %	2,300	54.4%
Net Income	980	-223	-18.6%	2,000	49.0 %
R&D Expenses (Ratio to net sales)	1,288 (16.8%)	-275 (-4.8 _{pt})	-17.6 %	6,800 (24.1%)	18.9 %
Average Exchange Rate (1US\$)	¥109.90	+¥0.83		¥105.00	
		1Q FY2019 Results	1Q FY2018 Results	(Reference) FY2019 Forecasts	
Net Income	per Share	¥17.38	¥21.29	¥35.46	

Net sales by Business Segment (1Q of FY2019)

	(Millions of Yen)		1Q FY2019 Results	Year-on- Year	% of Change	
	Net sales		7,649	+422	+5.8%	
	Ρ	harmaceuticals	5,936	+376	+6.8%	
ĺ		Domestic Pharmaceuticals	3,689	+188	+5.4%	
		Overseas Pharmaceuticals	1,956	+151	+8.4%	
		Bulk Products	290	+36	+14.4%	
	L	AL Business	1,712	+45	+2.8%	
(0	verseas sales)	3,365	+183	+5.8%	

* Foreign exchange impact on overall net sales : approx. +20million yen

SEIKAGAKU CORPORATION

Domestic Pharmaceuticals

ARTZ (Joint-function improving agent)

- •Declines in market size (-3.4%) and deliveries to medical institutions (-2.6%), partly attributable to fewer working days due to an extended spring holiday season
- •Seikagaku sales up, reflecting a low level of shipments in 1Q FY2018

> **OPEGAN series** (Ophthalmic viscoelastic devices)

- Increase in overall market size (+2.7%)
- Deliveries to medical institutions up (+4.6%), exceeding overall market growth, on continuing growth

from SHELLGAN

·Seikagaku sales up as well

> MucoUp

(Submucosal injection agent for endoscopic surgery)

•Seikagaku sales down due to the impact of market introduction of a competing product

> HERNICORE

(Treatment for lumbar disc herniation)

- •Active engagement in information provision activities directed at medical institutions
- ·Market penetration steadily progressing
- •No 1Q Seikagaku sales because of the annual plan for shipments to the sales partner

Net sales by Business Segment (1Q of FY2019)

(1	Villions of Yen)	1Q FY2019 Results	Year-on- Year	% of Change
	Net sales	7,649	+422	+5.8%
Ρ	harmaceuticals	5,936	+376	+6.8%
	Domestic Pharmaceuticals	3,689	+188	+5.4%
	Overseas Pharmaceuticals	1,956	+151	+8.4%
	Bulk Products	290	+36	+14.4%
1	AL Business	1,712	+45	+2.8%
(0	verseas sales)	3,365	+183	+5.8%

* Foreign exchange impact on overall net sales : approx. +20million yen

SEIKAGAKU CORPORATION

Overseas Pharmaceuticals

*Foreign exchange impact on Overseas Pharmaceuticals: approx. -4 million yen

Gel-One in the U.S. (Single injection)

 Local sales up due to qualification for preferential reimbursement status from multiple private insurers and sales expansion measures by the sales partner
 Seikagaku sales up as well

SUPARTZ FX in the U.S. (Multiple injection)

- •Local sales weak, with increasing tendency towar preference for products with a fewer number of injections
- •Seikagaku sales down due in part to a decline in local unit selling prices

> ARTZ in China (Multiple injection)

- •Successful sales expansion activities targeting urban and surrounding areas by the sales partner
- ·Both local sales and Seikagaku sales up

HyLink in Italy (Single injection) Steady sales since the launch in March 2019

5

Net sales by Business Segment (1Q of FY2019)

	(N	Aillions of Yen)	1Q FY2019 Results	Year-on- Year	% of Change
		Net sales	7,649	+422	+5.8%
	P	harmaceuticals	5,936	+376	+6.8%
		Domestic Pharmaceuticals	3,689	+188	+5.4%
		Overseas Pharmaceuticals	1,956	+151	+8.4%
		Bulk Products	290	+36	+14.4%
	L	AL Business	1,712	+45	+2.8%
(0	verseas sales)	3,365	+183	+5.8%

* Foreign exchange impact on overall net sales : approx. +20million yen



Bulk Products

Sales of chondroitin sulfate down, but sales of hyaluronic acid to pharmaceutical manufacturers up

*Bulk Products : High-purity, high-quality hyaluronic acid and chondroitin sulfate for pharmaceuticals

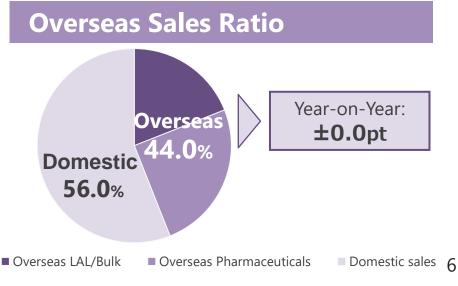
LAL Business

*Foreign exchange impact on LAL Business: approx. +25 million yen

Steady sales of endotoxin-detecting reagents and other products at the overseas subsidiary

*LAL Business :

The manufacturing and sales of Endotoxin detection reagents used in the quality control of pharmaceuticals and medical devices



Income for 1Q of FY2019 (Year-on-Year)

(Millions of Yen)	1Q FY2019 Results	Year-on- Year	% of Change
Net sales	7,649	+422	+5.8%
Cost of Sales (Cost of Sales ratio)	3,596 (47.0%)	+269 (+1.0pt)	+8.1%
SGA expenses	3,088	-280	-8.3%
R&D Expenses (to Net sales ratio)	1,288 (16.8%)	-275 (-4.8pt)	-17.6%
Operating Income (to Net sales ratio)	964 (12.6%)	+433 (+5.3pt)	+81.7%
Ordinary Income	1,251	-302	-19.5%
Net Income	980	-223	-18.6%
Depreciation	728	+1	+0.3%

Operating Income

Cost of Sales Ratio (+1.0pt) :

Slight increase due in part to a decline in unit selling prices of overseas pharmaceuticals

SGA Expenses (-280) :

 Decrease in R&D expenses due in part to peaking of clinical study expenses for SI-613 in Japan (-275)

Net Income

Non-operating Income / Expenses (-736) :

- Decrease in gain on sale of investment securities (-541)
- No royalty income recorded in 1Q (-108)
- Increase in foreign exchange loss (+115)

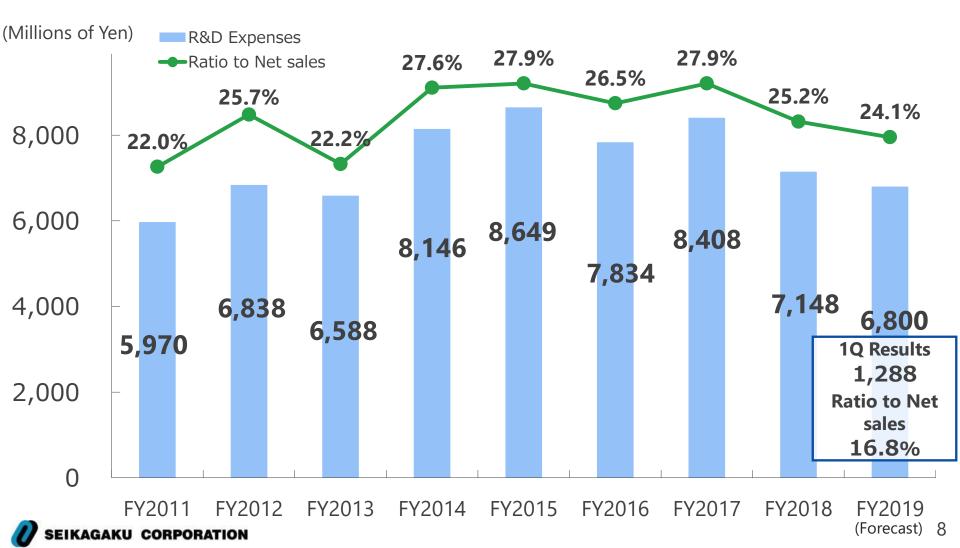
Income Taxes (Tax Rate 21.7%):

At the 1Q FY2018 level

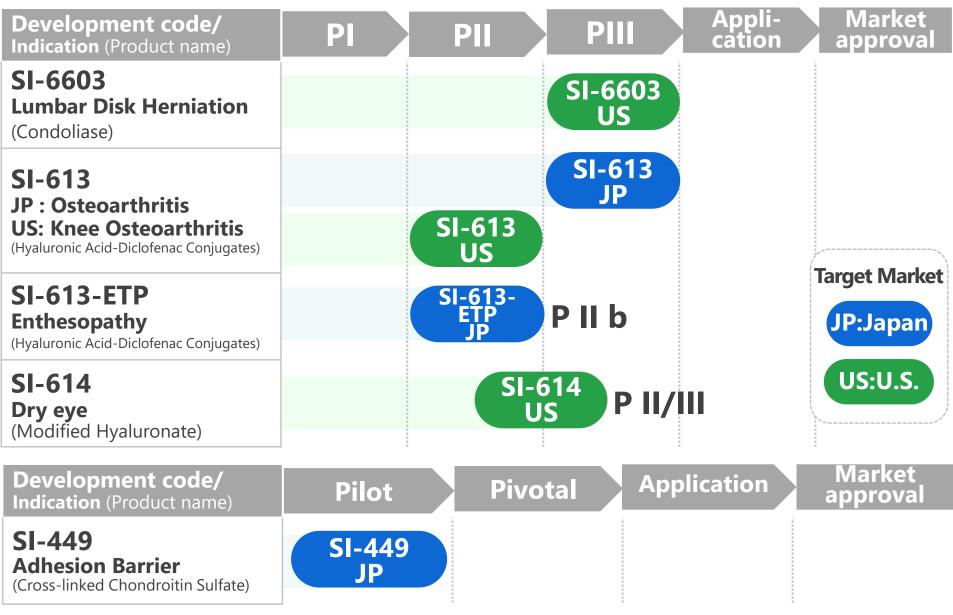


Trend in R&D Expenses

Continuing to focus on drug discovery specializing in Glycoscience Undertaking improvement in R&D efficiency

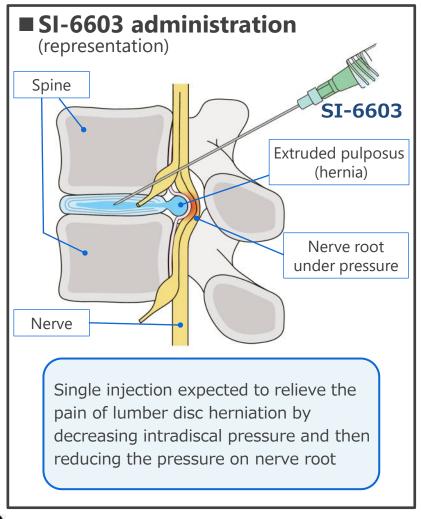


Pipeline List (Research and Development themes)



SI-6603 Outline (Treatment for Lumbar Disc Herniation)

Initiated a Phase III additional study in the U.S. in Feb 2018 Focusing on various measures for enrolling subjects



- Generic name: Condoliase
- Indication: Lumbar disc herniation
- Method of use: Injection into lumbar disc (under X-ray observation)

U.S. : P III

November 2017: Announcement of PIII (previous) study results

No statistically significant improvement in the primary endpoint found

February 2018: PIII additional study initiated

Increase the probability of success by making changes from the previous study

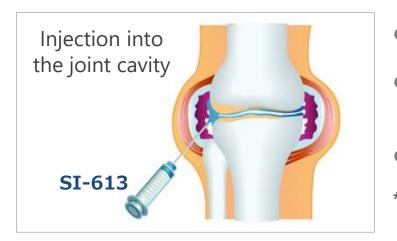
- Decrease the number of cases. (385 🖒 320 cases)
- Shorten the follow-up period. (2 years r > 1 year)
- Introduce a more objective hernia evaluation and confirmation method at the pre-enrollment stage

*Consider expansion into markets other than Japan and the U.S. once prospects for a U.S. NDA are in sight



SI-613 Outline (Treatment of Osteoarthritis/Enthesopathy)

Aiming at prompt and sustained relief of the pain and inflammation associated with osteoarthritis or Enthesopathy



- Substance: Hyaluronic Acid-Diclofenac Conjugates
- Formulation: Injection into the joint cavity or near the tendon or ligament enthesis
- Development Location : Japan & U.S.
- * Promote in co-development with Ono Pharmaceutical

Expected Features

 Hyaluronic acid and diclofenac (an anti-inflammatory agent) are chemically bound. SI-613 is designed for sustained release * of diclofenac

Prompt and sustained relief of pain and inflammation

Since SI-613 is directly injected into the affected area as an injectable treatment, systemic exposure to diclofenac is low

Low risk of systemic side effects

* Sustained release: Gradual release of active ingredients to achieve a sustained therapeutic effect



SI-613 Development Status

Follow-up observation in PIII clinical study of four sites completed and results analysis ongoing. Aiming for an NDA in the first half of 2020 after comprehensive evaluation on the results from these three studies

Japan: P III (Indication: Osteoarthritis)

- February 2017 : Phase III study initiated (3 studies conducted)
 (1)Knee confirmatory study (2)study for four sites (3)long-term administration study
- Feb. 2019: Positive topline results obtained in PIII (1) confirmatory study of knee osteoarthritis
- Jun. 2019: Follow-up observation in PIII (2) clinical study of four sites completed, results analysis ongoing
- Sept. 2019: Planned availability of data from PIII (3) long-term study

Japan: PII b (Indication: Enthesopathy)

September 2017 : Late-stage Phase II clinical trial for enthesopathy initiated

Follow-up observation completed, results analysis ongoing

U.S. : **PII** (Indication: Knee osteoarthritis)

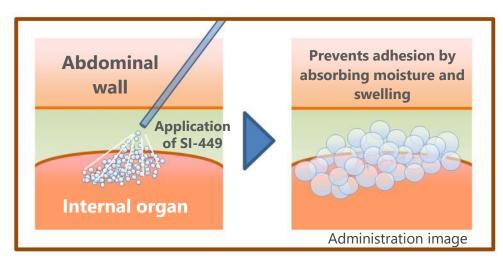
June 2017: : Phase II study initiated

Follow-up observation completed, results analysis ongoing

SEIKAGAKU CORPORATION

SI-449 Outline (Adhesion Barrier / Medical Device)

Powdered formulation for preventing or mitigating postoperative adhesions by forming a barrier between the surgical wound site and surrounding tissues



- Substance: Cross-linked chondroitin sulfate
- Description: Adhesion barrier
- Method of use: Intra-abdominal application (powdered formulation)

Japan: Pilot study

May 2018: Pilot study initiated

Enrollment completed, follow-up observation ongoing Proceed with development with a view to global development

Expected Features :

- By absorbing moisture and swelling, SI-449 forms a barrier between the surgical wound site and the surrounding tissues and is expected to prevent or mitigates post-operative adhesions
- It consists of substances naturally present in the body, including the cross-linking agent, and is highly biocompatible
- Since SI-449 is a powdered formulation, it adheres well to uneven tissue surfaces and is thought to offer excellent utility in laparoscopic surgery, a common surgical procedure

Clinical Study Information

Development code/ Indication	Develop- ment Location		Target Enroll- ment	Estimated Period	Primary End Point (Primary Follow-up period)
SI-6603 Lumbar Disk Herniation	U.S.	Phase III additional study (<u>NCT03607838</u>)	320	May. 2018 – Nov. 2020	Leg pain (13 weeks)
SI-613 Osteoarthritis	Japan	Phase III Knee confirmatory study (<u>JapicCTI-173537</u>)	440	Feb. 2017 – Jan. 2019	WOMAC(Knee pain) (12 weeks)
		Phase III study for four sites (<u>JapicCTI-173678</u>)	280	Aug. 2017 – Jun. 2019	Daily pain diary (12 weeks)
		Long-term administration study (JapicCTI-183855)	160	Feb. 2018 – Sep. 2019	Safety (52 weeks)
SI-613-ETP Enthesopathy	Japan	Late-stage Phase II clinical study (<u>JapicCTI-173758</u>)	240	Oct. 2017 – Oct. 2018	Pain in motion (4 weeks)
SI-613 Knee Osteoarthritis	U.S.	Phase II clinical study (<u>NCT03209362</u>)	80	Oct. 2017 – Nov. 2018	WOMAC(Knee pain) (12 weeks)
SI-614 Dry eye	U.S.	Phase II / III clinical study (<u>NCT02205840</u>)	240	Jul. 2014 – Nov. 2014	Corneal staining score, Symptom score (28 days)
SI-449 Adhesion Barrier	Japan	Pilot study (<u>UMIN000033294</u>)	20	Jul. 2018 – Nov. 2019	Safety, Manageability (–)

Note: The table shows data registered (or planned to be registered) on clinical trial information websites.

The information is updated from time to time. Refer to the websites for details and the latest information. (The websites can be accessed from the trial ID links.)

- Japan Pharmaceutical Information Center(JAPIC) <u>http://www.clinicaltrials.jp/user/cteSearch_e.jsp</u>
- University hospital Medical Information Network (UMIN) Center http://www.umin.ac.jp/ctr/index.htm



Note: Actual enrollments or trial periods may differ from targets and plans due to various factors.

Basic Policy on Profit Distribution

Aim to enhance shareholder returns and realize sustained growth by engaging in well-balanced business investment

Shareholder Return Policy

- Aim for stable and continuous dividends from a medium to long term perspective
 - Continue to pay an annual dividend of ¥26 per share
- Consider purchases of treasury stock, as appropriate, taking into account future business development and the total return ratio
 - Treasury stock purchases in June-July 2018 (200,000 shares / ¥302 million)

Business Investment

Business investment in R&D, production system development, and other areas

*The Company is currently formulating the next mid-term management plan and considering the dividend policy. Announcement of the next management plan is planned for November 2019.

	FY2014	FY2015	FY2016	FY2017	FY2018	FY2019 (Forecast)
Net Income per share	¥64.27	¥45.39	¥31.55	¥69.30	¥39.76	¥35.46
Annual Total Dividend	¥26.00	¥26.00	¥31.00 [*]	¥26.00	¥26.00	¥26.00
Dividend Payout Ratio	40.5%	57.3%	98.3%	37.5%	65.4%	73.3%



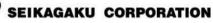
Xincluding a 70th anniversary commemorative dividend of ¥5 per share 15

Appendix



Overview of Forecasts in FY2019

	FY2019	FY2018 Results				
(Millions of Yen)	Forecasts	Results	Change	% of Change		
Net sales	28,250	28,384	-134	-0.5%		
Operating Income	400	977	-577	-59.1%		
Ordinary Income	2,300	2,859	-559	-19.6%		
Net Income	2,000	2,244	-244	-10.9%		
R&D Expenses (to Net sales ratio)	6,800 (24.1%)	7,148 (25.2%)	-348 (-1.1pt)	-4.9 %		
Average Exchange Rate (1US\$)	¥105.00	¥110.91	-¥5.91			
	FY2019 Forecasts	FY2018 Results	Exchange Rat (Impact of a change c			
Net Income per sha	re ¥35.46	¥39.76	Net sales	Approx. ¥110 million		
Dividend per share	e ¥26.00	¥26.00	Operating income	Approx. ¥55 million		
Dividend Payout rat	ividend Payout ratio 73.3%		operating income	Approx. +33 minion		



Forecasts (Net sales) in FY2019

	FY2019	Year-oi	n-Year
(Millions of Yen)	Forecasts	Change	% of Change
Net sales	28,250	-134	- 0.5 %
Pharmaceuticals	21,600	-293	-1.3%
Domestic Pharmaceuticals	14,000	-161	-1.1 %
Overseas Pharmaceuticals	6,650	+138	+2.1%
Bulk Products	950	-270	-22.1%
LAL Business	6,650	+158	+2.4%
(Overseas sales)	12,250	+283	+2.4%

*Foreign exchange impact on overall net sales: approx. -610 million yen

Net Sales

Forecast of sales at the prior-year level due to NHI drug price reductions and exchange rate impact, despite higher pharmaceutical sales volume and LAL business sales

Pharmaceuticals Business

Domestic Pharmaceuticals:

- Forecast of a sales decrease, factoring in NHI price decreases during the term
- Forecast of small sales of HERNICORE, which is in the appropriate use and safety information gathering phase

Overseas Pharmaceuticals:

 Planning to compensate for exchange rate impact (approx. -310 million yen) and lower shipments of SUPARTZ FX in the U.S. with higher shipments of single-injection products

Bulk Products:

• Lower sales of hyaluronic acid and chondroitin sulfate

LAL Business

Planning for a sales increase, with overseas sales expansion compensating for exchange rate impact (approx. -300 million yen)

Forecasts (Income) in FY2019

	FY2019	Year-oi	n-Year
(Millions of Yen)	Forecasts	Change	% of Change
Net sales	28,250	-134	-0.5%
Operating Income (to Net sales ratio)	400 (1.4%)	-577 (-2.0 _{pt})	-59.1%
Ordinary Income	2,300	-559	-19.6%
Net Income	2,000	-244	-10.9%
Cost of Sales ratio	47.1 %	+0.9pt	
R&D Expenses (to Net sales ratio)	6,800 (24.1%)	-348 (-1.1 _{pt})	-4.9 %
Depreciation	2,950	+47	+1.6%

Income

Decrease in income due to higher other SGA expenses, despite a forecast of lower R&D expenses

Operating Income

Cost of Sales Ratio (+0.9pt):

 Increase due to NHI drug price reductions and the impact of yen appreciation

SGA Expenses (approx. +250):

- R&D expenses (-348): Mainly lower clinical study expenses for SI-613
- Other SGA expenses: (approx. +600): Higher expenses for updating backbone systems and HERNICORE post-marketing study expenses

Net Income

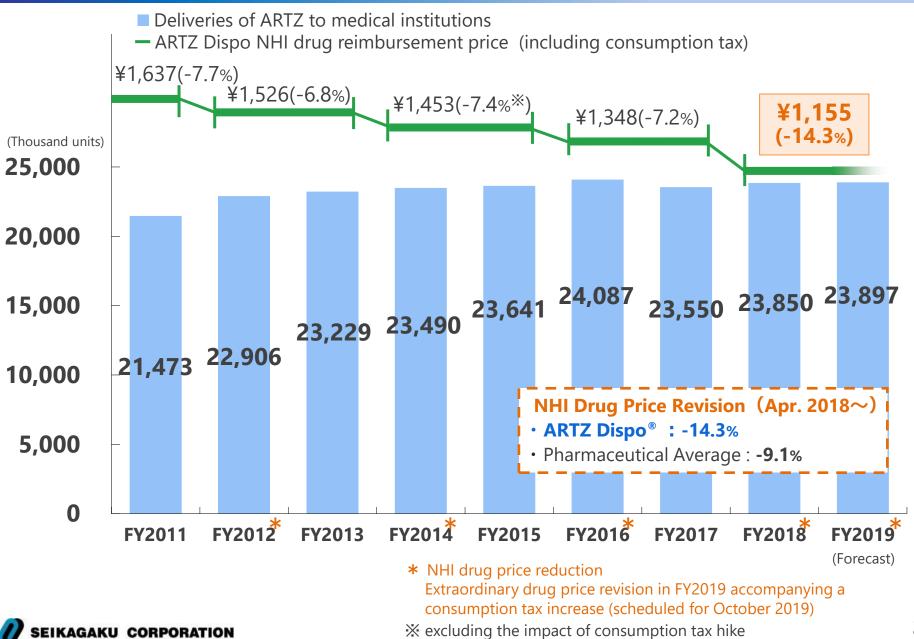
- Non-operating Income/Expenses: Expected record of milestone royalties
- Extraordinary income: Partial sale of investment securities, etc.

Domestic Pharmaceuticals

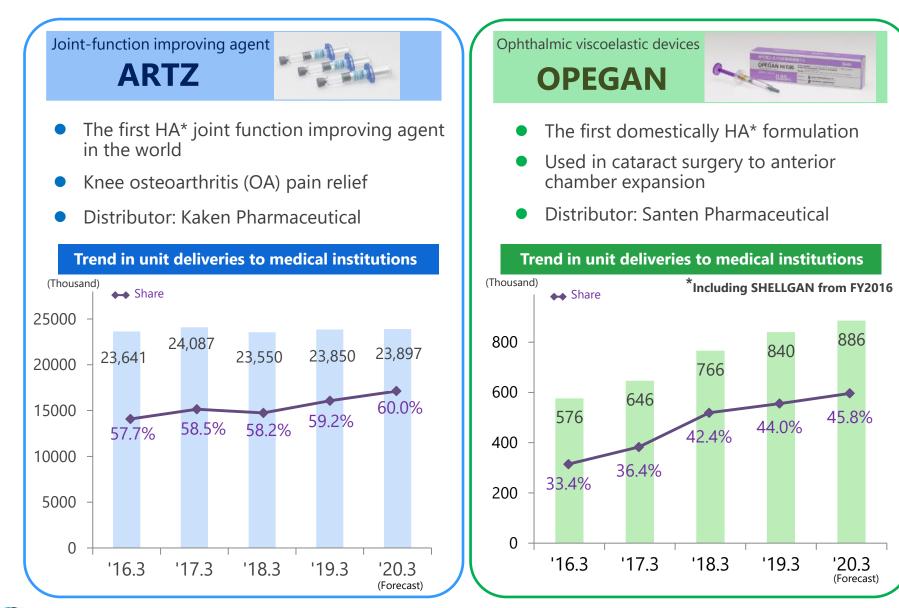
(Unit deliveries to medical institutions/Year-on-Year)

Joint-function improving agent	FY2018 Results	FY2019 Forecasts		
BALLEN CONTRACTOR DE LA	 Market contraction owing to expansion of treatment options due to the emergence of concomitant drugs and other factors Sales increase for ARTZ due to sales expansion measures for the modified product introduced in October 	 Aim to maintain sales volumes through the provision of academic information, such as reinforcement of evidence data 		
Taxa	ARTZ growth rate:+1.3% (Market growth rate:-0.5%) Market share:59.2% (+1.0pt)	ARTZ growth rate +0.2% (forecast)	Market share 60.0% (forecast)	
Ophthalmic viscoelastic devices OPEGAN	FY2018 Results	FY2019 Fo	recasts	
(including SHELLGAN)			n competitors by	
	OPEGAN growth rate:+9.7% (Market growth rate:+5.8%) Market share:44.0% (+1.6 _{pt})	OPEGAN growth rate + 5.4% (forecast)	Market share 45.8% (forecast)	

Trend in Deliveries of ARTZ to Domestic Medical Institutions and NHI Reimbursement Price



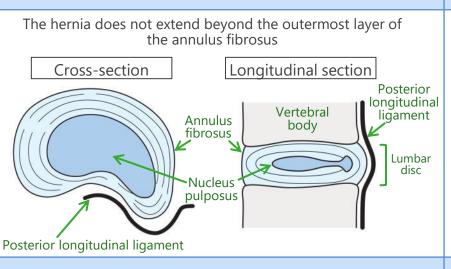
Trend in Deliveries of ARTZ / OPEGAN to Domestic Medical Institutions



EIKAGAKU CORPORATION

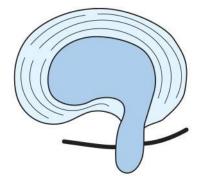
Four types of lumbar disc herniation

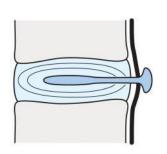
1. Protrusion



3. Transligamentous extrusion

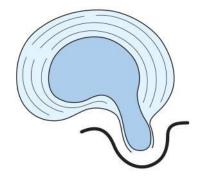
The hernia perforates the posterior longitudinal ligament

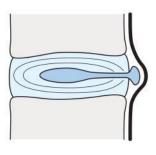




2. Subligamentous extrusion

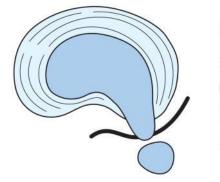
Although the hernia extends beyond the outermost layer of the annulus fibrosus, it is covered by the posterior longitudinal ligament

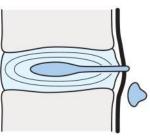




4. Sequestration

The hernia migrates outside the dura mater





Physician and Facilities Requirements for HERNICORE Use

Setting of physician and facility requirements for HERNICORE use to promote appropriate use and ensure safety

Physician requirements

(As of April 2019)

(As of April 2019)

Physicians to whom any of 1 to 3 below applies and who have experience in performing lumbar puncture

- **1.** Japanese Society for Spine Surgery and Related Research or Neurospinal Society of Japan accredited supervisory physician
- 2. Physician under the direction of a Japanese Society for Spine Surgery and Related Research or Neurospinal Society of Japan accredited supervisory physician
- 3. Physician who has participated in a HERNICORE clinical trial

Facility requirements Facilities that meet all of the conditions below

- **1.** Facilities equipped with an X-ray fluoroscopic system (C-arm, etc.) capable of administering HERNICORE using clean technique
- 2. Facilities capable of treating shock and anaphylaxis
- **3.** Facilities capable of performing urgent spine surgery or facilities that cooperate with facilities capable of performing spine surgery



*PMDA: Pharmaceuticals and Medical Devices Agency



眼科手術補助剤 シェルガン[®] 0.5 眼粘弾剤

精製ヒアルロン酸ナトリウム/コンドロイチン硫酸エステルナトリウム



Product SHELLGAN Outline

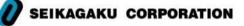
- Suited to a surgical procedure that has become more pervasive in recent years
- Can be stored at room temperature
 - A product feature unavailable from competitors
- Strengthening of the OPEGAN series product line
 - Seven-product line up provides a wider range of options appropriate to symptoms and physician needs



The OPEGAN series, used mainly in cataract surgery



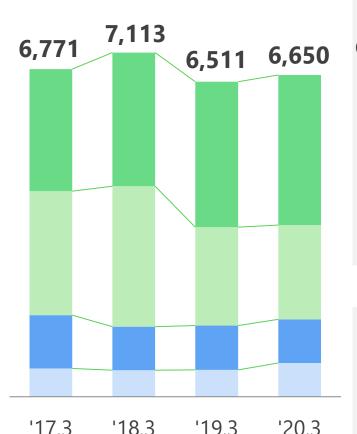
The OPEGAN series viscoelasticity comparison



Overseas Pharmaceuticals (FY2018 Results Year-on-Year / value basis)

Overseas Pharmaceuticals Sales trend





EIKAGAKU CORPORATION

FY2018 Results -8.5%

Sharp sales decrease for SUPARTZ FX in the U.S. due to intensification of competition and suspension of reimbursement by some insurance companies

U.S.

Sales in the U.S.

• Gel-One : Increase due to successful sales promotion measures and (Single injection) granted preferential reimbursement status by multiple private

insurance companies in 2019 (Volume basis: +10%)

(Multiple injection)

• **SUPARTZ FX**: Decrease due to the strong impact of suspension of reimbursement for HA* injectable treatments by some insurance companies (Volume basis: -12%)

Seikagaku exports

Exports down due to a sharp decrease for SUPARTZ FX, despite an increase for Gel-One

China, Other Regions

Local sales of ARTZ in China

Sales up due to stepping up of sales expansion activities targeting urban and surrounding areas (Volume basis: +14%)

Seikagaku exports

Exports to China slightly up, exports to other regions at the prior-year level

* HA: Hyaluronic Acid

(forecast)



Overseas Pharmaceuticals (FY2019 Forecast Year-on-Year / value basis)

Overseas Pharmaceuticals Sales trend



7,113 6,771 6,650 6.511

'19.3

'20.3

(forecast)

FY2019 Forecasts +2.1%

U.S.

Planning for an increase in sales of Gel-One and HyLink in Italy to compensate for a decrease in sales of SUPARTZ FX in the U.S.

• Sales in the U.S.

•Gel-One : Planning for growth of approx. 4% (volume basis) to result (Single injection) from sales expansion aimed at new customer acquisition

•SUPARTZ FX : The impact of suspension of reimbursement is expected (Multiple injection) : The impact of suspension of reimbursement is expected to run its course, but sales expected to continue to decrease due to intensification of competition for multiple-injection products (Volume basis: -3%)

Seikagaku exports

Exports at the prior-year level, with an increase in shipments of Gel-One compensating for a decrease in shipments of SUPARTZ FX

China, Other Regions

• Local sales of ARTZ in China

Planning for continuation of the sales uptrend and growth of approx. 7% (Volume basis)

Seikagaku exports

Planning for an increase in exports. Shipments to China at the prior-year level due to exchange rate impact. Shipments of HyLink, a single-injection product newly launched in Italy, to increase



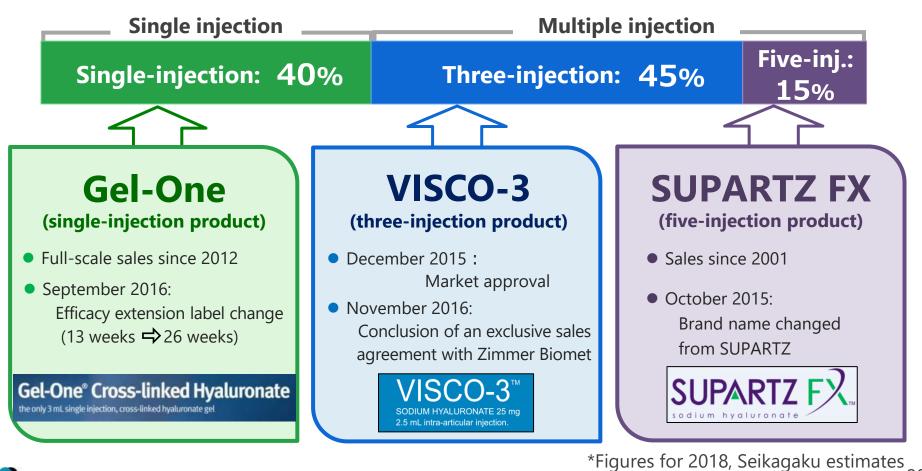
'17.3

'18.3

Market Situation of Hyaluronic Acid Products in the U.S.

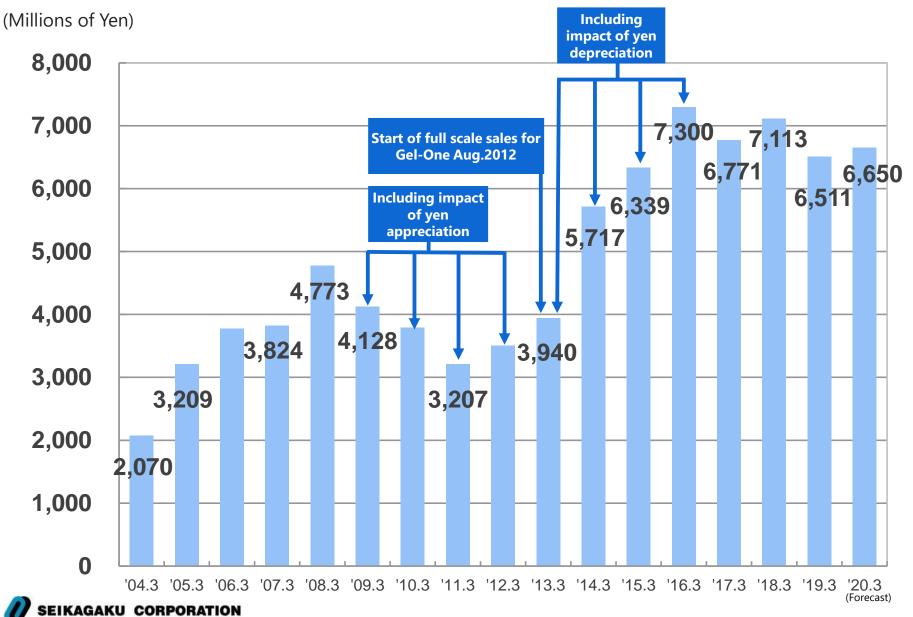
Market size of US\$1,000 mil. in 2018 (-6.5% year-on-year) The market contracted for the first time.

U.S. market share by number of injections (Value basis, including competitors)



SEIKAGAKU CORPORATION

Trend in Overseas Sales of Hyaluronic Acid Products



29

The LAL Business

What is the LAL business?

The manufacturing and sale of reagents used in the quality control of pharmaceuticals, medical devices, biopharmaceuticals, and in water quality control in dialysis at hospitals

*Endotoxin detection reagents are reagents whose main ingredient is Limulus Amebocyte Lysate (LAL).

*Endotoxins are substances derived from bacteria. Since they cause fever even in minute amounts, testing for endotoxin contamination in pharmaceuticals is regulatorily required by certain jurisdictions

Size of the global market: Approx. ¥25.0 billion

(Seikagaku estimate, including required equipments)

Associates of Cape Cod, Inc. (ACC)

- U.S. subsidiary of Seikagaku Corporation (established in 1974, acquired by Seikagaku in 1997)
- Developed the world's first endotoxin detection reagent and obtained FDA approval in 1977
- A sales network spanning over 80 countries
- Strong revenue growth in recent years

SEIKAGAKU CORPORATION

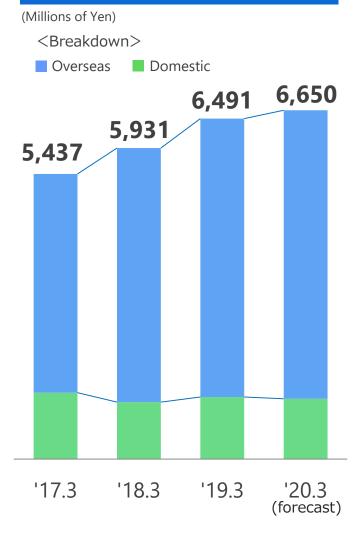


Endotoxin detection reagents (for quality control of pharmaceuticals and medical devices)



Sales of LAL Business (value basis/year-on-year)

LAL Business Sales trend



EIKAGAKU CORPORATION

FY2018 Results: +9.4% (Year-on-Year)

Overseas

Sales growth from endotoxin-detecting reagents and glucan-detecting in-vitro diagnostic reagents (products used for the diagnosis of fungal infections)

Domestic

Increase in sales of endotoxin detection equipment

FY2019 Forecasts: +2.4% (Year-on-Year)

Overseas

Forecast of a further increase in sales of glucan-detecting in-vitro diagnostic reagents due to strengthening of sales promotion activities

Domestic

Forecast of sales at roughly the prior-year level

LAL Business :

The manufacturing and sales of Endotoxin detection reagents* used in the quality control of pharmaceuticals and medical devices

*Endotoxin detection reagents are reagents whose main ingredient is Limulus Amebocyte Lysate (LAL).

31

1. Development of SI-6603, a treatment for lumbar disc herniation

- Japan: Although it took time to obtain approval, successfully introduced in Japan (product name in Japan: HERNICORE)
- U.S.: Phase III clinical study did not meet its primary endpoint. Additional study now in progress

2. Development of the knee osteoarthritis market

- Gel-One in the U.S.: U.S. local sales volumes increased, but the growth rate fell short of target
- Expansion into new markets: The single-injection product HyLink introduced in Italy
- ARTZ in Japan: Sales volume maintained,

but sales declined sharply accompanying NHI drug price system reform

 SI-613: Substantial progress with clinical study in Japan. Agreement concluded with Ono Pharmaceutical and co-development in progress

3. Enhancement of the development pipeline

• SI-449 added to the development pipeline and other themes progressing toward advancement to the clinical development stage

4. Initiatives in pursuit of an optimal production and quality control system

• Strengthening of control systems: upgrading of manufacturing facilities,

introduction of a new quality control system

 Product cost reduction: Implemented plant production efficiency improvement and cost reductions, achieving a certain level of results

Responding to factors contributing to deterioration of profitability, such as drastic reform of the drug price system

in Japan and intensification of competition in overseas markets, is a matter of urgent importance

Outline of the Next Mid-term Management Plan

Securing a new earnings foundation

- Pharmaceuticals business: Rapidly and reliably ensure the success of new business pillars (SI-6603(HERNICORE), SI-613. etc.)
- LAL business: Accelerate expansion into the worldwide market of LAL reagents utilizing gene ecombination technology
- Earnings model diversification
- Rigorous cost reduction
- Agile management strategy that utilizes the financial foundation

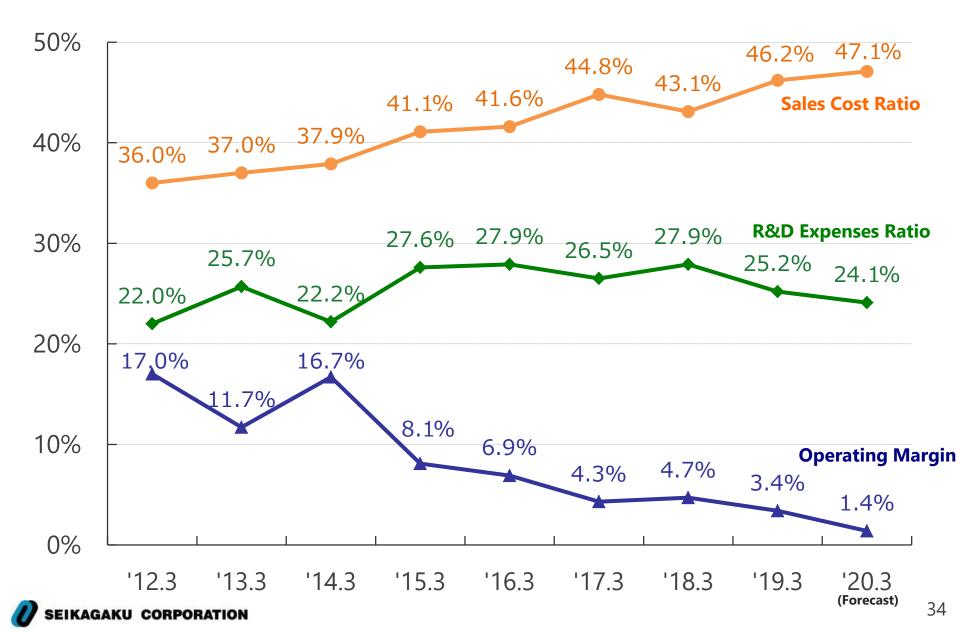
Pursuit of R&D, the source of growth

- Work to enhance the pipeline, continuing to position glycoscience at the core of drug discovery.
- Upgrade and expand basic technologies related to glycoscience, including drug delivery systems (DDS) technologies.
- Increase R&D efficiency by pursuing an open innovation strategy.

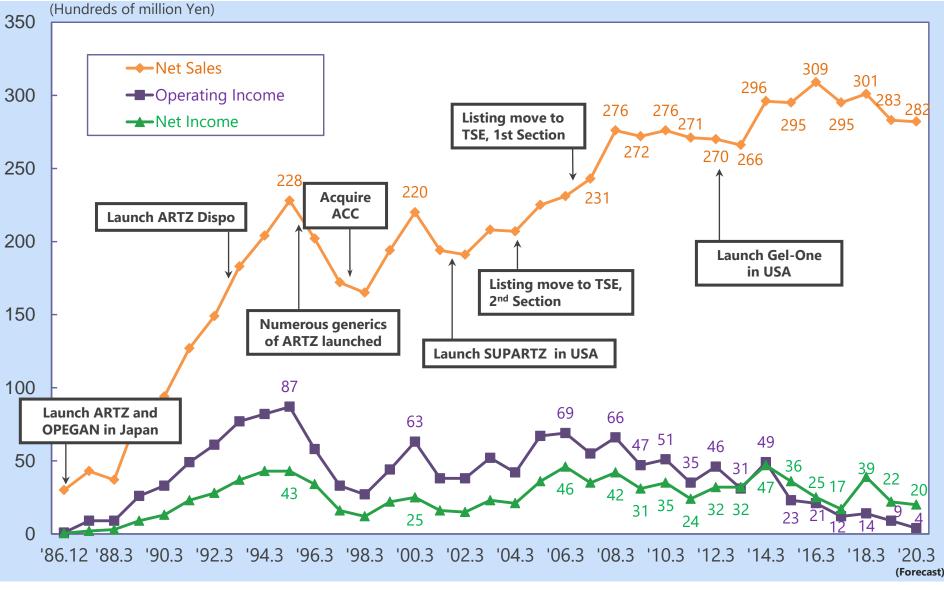
Planned announcement of the next mid-term management plan and numerical targets in November 2019

SEIKAGAKU CORPORATION

Trend in Financial Index



Business Progress & Highlights

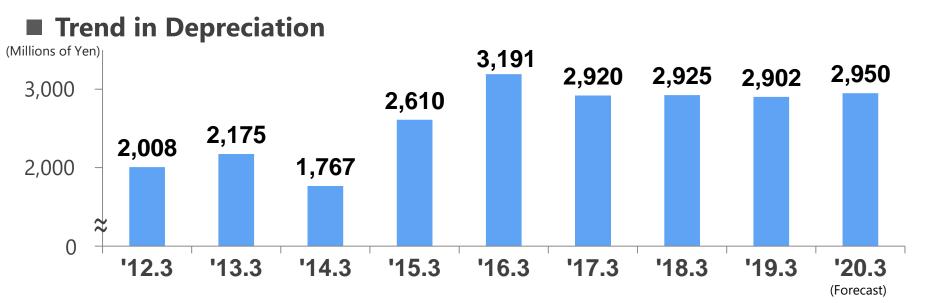


SEIKAGAKU CORPORATION

***Consolidated results from '99.3**

Trends in Depreciation & Capital Investments

Depreciation peaked out at FY2015 and anticipate the level of ¥3,000 million in recent years



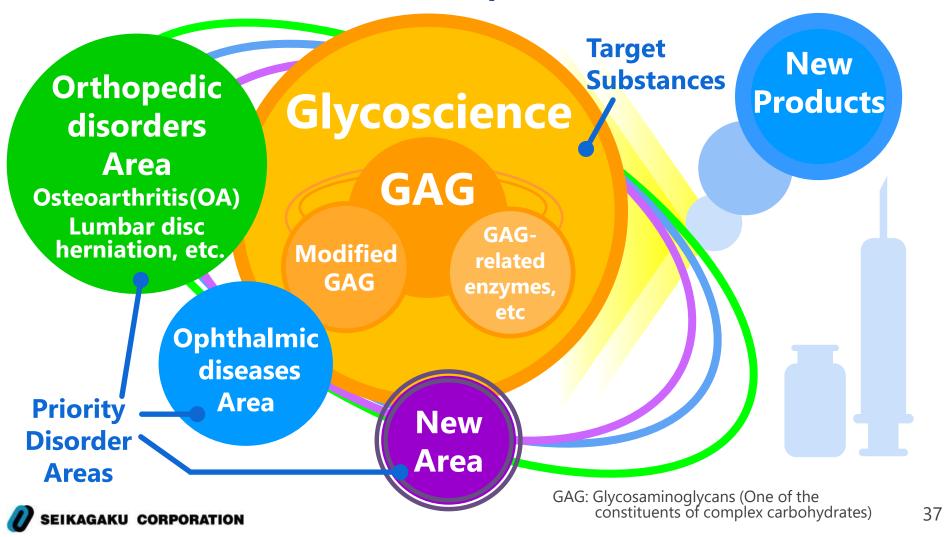
■ Trend in Capital Investments (Millions of Yen)

'12.3	'13.3	'14.3	'15.3	'16.3	'17.3	'18.3	'19.3	'20.3 (Forecast)
5,718	9,164	7,222	2,095	1,975	1,173	1,591	1,310	2,350



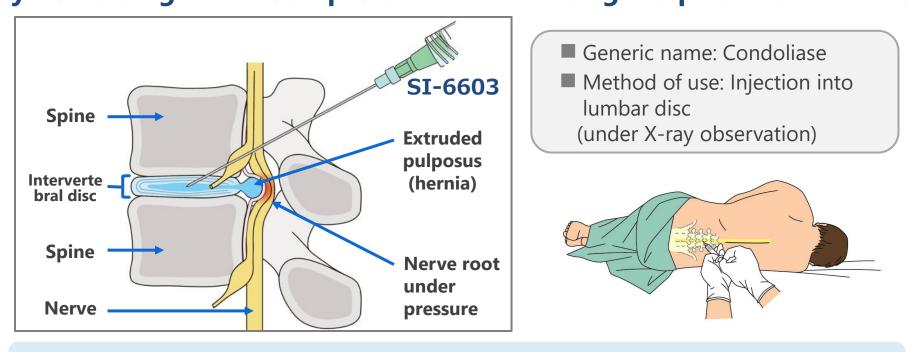
Basic Policy on Research and Development

Aiming for the early, continuous introduction of new products that meet high treatment needs, focusing on Glycoscience as an area of specialization



Outline of SI-6603 (Treatment for Lumbar Disc Herniation)

Single injection is to relieve pain by specifically degrading GAGs, the main components of the nucleus pulposus by decreasing intradiscal pressure and reducing the pressure on nerves



Expected Features:

- Single injection expected to relieve the pain of lumbar disc herniation
- Not required general anesthesia and less invasive to the patient than surgical treatment
- Expected to contribute to quality of life of the patient as new treatment option

GAG: Glycosaminoglycans (One of the constituents of complex carbohydrates)

SEIKAGAKU CORPORATION

Result for SI-6603 Phase III Clinical Study in the U.S.

Significant improvement in the primary endpoint was demonstrated in Phase III study of Japan but Phase III study in the U.S. did not meet its primary endpoint of pain improvement

Pharmacological effect (Objective indicator)

Statistically significant decrease in the intervertebral disc and herniation volume assessed with MRI: **Confirmed pharmacological effect of SI-6603**

Evaluation of safety

No major concern such as adverse reactions was observed: **Confirmed safety of SI-6603**

Improvement at alleviation of leg pain (Subjective indicator)

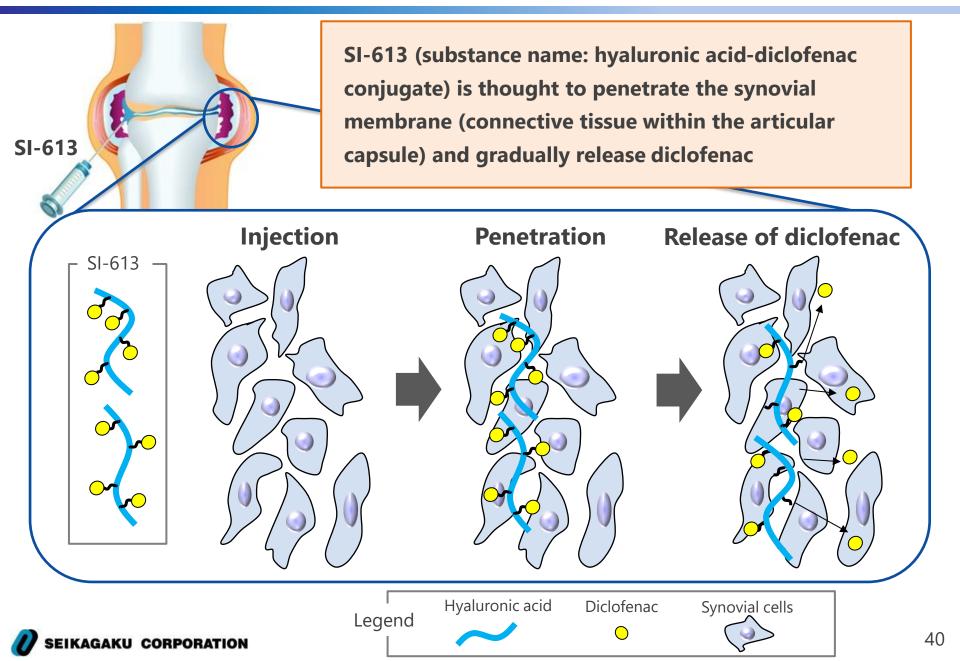
Statistically significant improvement of leg pain at 13 weeks by VAS was not demonstrated

- (1)There is a guideline for diagnostic and pathology of lumbar disc herniation in Japan, however there is no widely used guideline in the U.S. Therefore, there is possibility that some patients out of Japanese guideline were included in the clinical trial in the U.S.
 - (2) There is possibility that some factors such as complications biased assessment of leg pain

Increasing the certainty of success for the additional study by reflecting the knowledge and perception obtained from result of the study

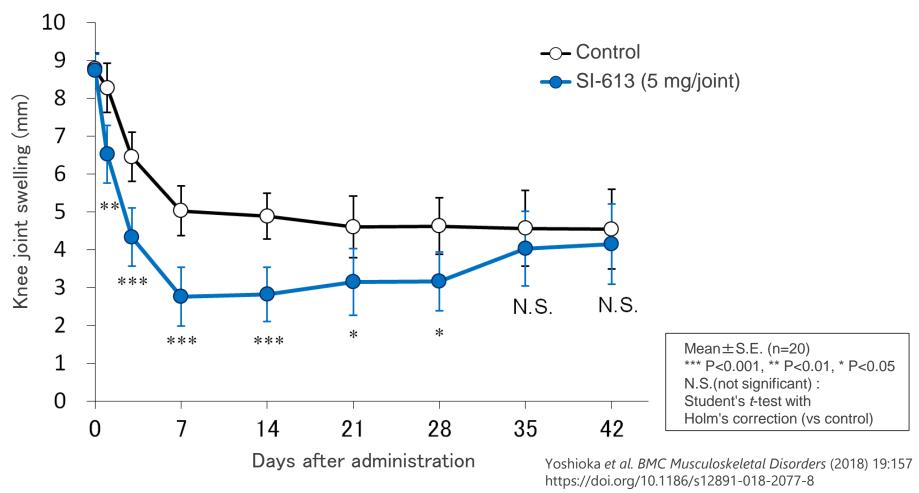
SEIKAGAKU CORPORATION

Sustained Release of Diclofenac in SI-613



Results of Non-clinical Study for SI-613

Results of non-clinical study : Anti-inflammatory effect of SI-613 on antigen-induced arthritis in rabbits





Initiatives to maximize the product value of SI-613

Promote in co-development with Ono Pharmaceutical, the product that can be administered to greater numbers of patients

Osteoarthritis: PIII

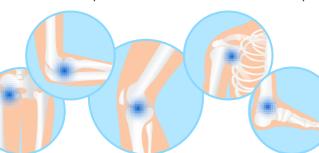
A disease in which joint tissue deteriorates due to abrasion of the articular cartilage, leading to inflammation and pain

Conduct of three clinical trials

- Confirmatory study (knee joint)
- Study for four sites (hip, ankle, elbow, shoulder)
- Long-term administration study (knee joint)

Number of patients examined per year : Approx. 8.7 million

(Seikagaku estimate for five main sites: knee, hip, ankle, elbow, shoulder in Japan)



Enthesopathy: PII b

An inflammatory disease that occurs as a result of excessive load on sites of attachment of ligaments and tendons to other bone or muscle, such as the knee, elbow, heel

Typical examples

- Lateral epicondylitis (tennis elbow)
- Plantar fasciitis
- Patellar tendinitis (jumper's knee)
- Achilles tendonitis, etc.

Number of patients receiving drug therapy per year: Approx. 0.9 million

(Seikagaku estimate for the above four

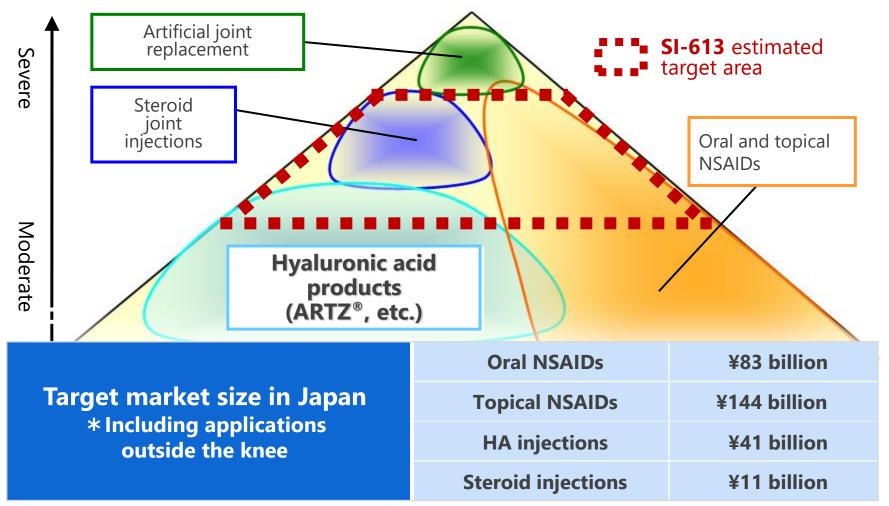
diseases in Japan)





SI-613 Estimated Target Patients

Estimated patients with pain and being treated with oral or topical NSAIDs or intra-articular steroid injection



SEIKAGAKU CORPORATION

*Numbers in this slide are estimated by Seikagaku, as of March 31, 2019 43

SI-614 Outline (Treatment of Dry Eye)

Aimed at improvement of symptoms of dry eye by protecting the ocular surface and promoting corneal epithelial wound healing

Substance : SI-614(Modified Hyaluronate)

Formulation : Ophthalmic solution

January 2015: Phase II/III clinical study

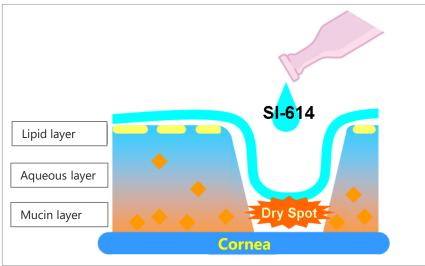
partner has been decided

Plan to conduct a PIII study after a sales

Indication : Dry eye

U.S. : **P** II/III

completed



Expected Features :

- SI-614 is a modified hyaluronate produced by Seikagaku's proprietary technology
- SI-614 Improves symptoms of dry eye by protecting the ocular surface and promoting corneal epithelial wound healing
- Many factors are involved in dry eye, and SI-614 has the potential to provide a therapeutic option based on a new mechanism unavailable from products with anti-inflammatory mechanisms now on the market in the U.S.

EIKAGAKU CORPORATION

Contract Status by R&D Theme

Planned receipt of milestone royalties in accordance with future progress in development and marketing

Development Code Indication	Develop- ment Location	Sales Partner	Total Amount of Milestone Royalties (of which, in upfront payment)
SI-6603 Lumbar Disk Herniation	U.S.	Ferring Pharmaceuticals (Switzerland)	Max. US \$95 million (US \$5 million)
SI-613 Japan: Osteoarthritis U.S. : Knee Osteoarthritis	Japan	Ono Pharmaceutical Co., Ltd.	Max. ¥10.0 billion (¥2.0 billion)
	U.S.	Searching	_
SI-613-ETP Enthesopathy	Japan	Ono Pharmaceutical Co., Ltd.	*included in the above
SI-614 Dry eye	U.S.	Searching	—
SI-449 Adhesion Barrier	Japan	_	_



Special Profile

Specialization in Glycoscience

- Niche field, market not big enough for the major pharmaceutical
 - companies to penetrate
- Focusing on this field more than 70 years

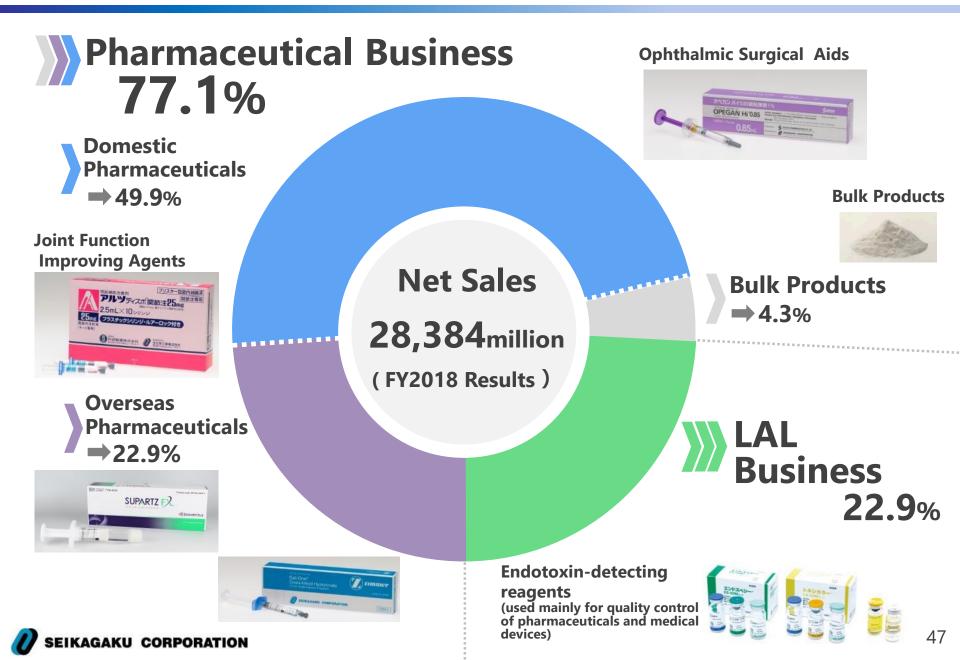
State-of-the-art technology related to GAG

- Drug discovery expertise using modified-GAG, GAG-related enzymes, etc.
- Extraction, Purification, Fermentation, etc. technology to manufacture GAG related products

<u>Unique business model</u>

- Concentration on **R&D** and **manufacturing**
- R&D staff comprising one-third of our total employees
- Allocation of 25% to 30% of net sales to R&D investment

Our Business Segment



Main Hyaluronic Acid (HA) Products

ARTZ[®] Joint function improving agent by multiple injections

- The first HA joint function improving agent in the world
- Main distributors:

Kaken Pharmaceutical (Japan): ARTZ

Bioventus (U.S.): SUPARTZ FX

Kunming Baker Norton Pharmaceutical (China): ARTZ



Gel-One[®] Intra-articular single-injection viscosupplement for the treatment of knee osteoarthritis

- Requires only 3ml to be as effective as multiple injections
- Full-scale sales since August 2012
- Distributor: Zimmer (U.S.)

